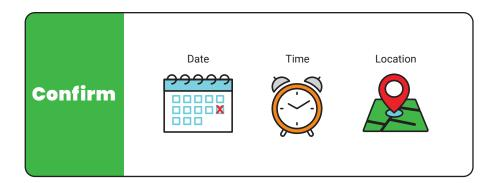
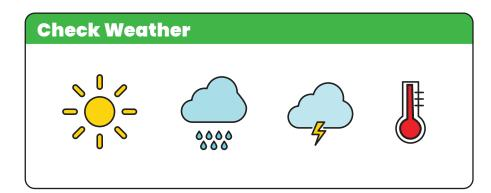
PLAN AHEAD







Report your cleanup results

Thank you for being a part of the solution to end littering in Tennessee!




How do I receive my patch?

Once you have completed a cleanup and submitted the cleanup report form, you will receive a confirmation email.

Patches can be picked up at the council office at: 6031 Lee Highway Chattanooga, TN 37321.



Cleanup Orientation





PLAN AHEAD

AT THE EVENT

PICKING UP LITTER

What to Wear

Protective Clothing, Bright Colors

Long Sleeves



Sturdy, Closed-Toed





Get supplies



When you get there:

Check in with organizers

and attend safety

tailgate meeting



Learn where to:

- · Reach a team leader
- Pick up litter
- Not trespass
- Put collected items
- · Park/carpool







Do not pick up litter:

On bridges, in tunnels, medians, overpasses or directly on roads







Notify your coordinator:

- · Toxins, poison, explosives, harmful or corrosive materials
- · Human or medical waste
- Drug or drug waste
- Weapons
- · Cannot identify
- · Worried about safety







PUT IN BAGS

- Paper
- Cardboard
- Plastic
- Styrofoam
- Wood
- Rubber Glass
- Metal
- Empty bottles, cans and cups (Do not remove lids or empty liquids)



DO NOT PUT IN BAGS

Items that are:

- Large
- Heavy
- Sharp
- Dead animals
- · Drum-like containers

WHEN IN DOUBT, LEAVE IT OUT.

Litter Pickup Safety

Work with 5 Scouts per leader



Carefully handle sharp

chemical containers

objects, aerosol cans, and

No earbuds or headphones







Use common sense about

lifting heavy objects.

Get help!

Be aware of your surroundings. Watch for:

- · Snakes, wasps and other pests in debris piles
- Poison ivy & oak, unstable rocks, thorns, brambles
- Broken glass
- Oncoming vehicles

When You're Done











Return cleanup supplies



Sanitize or wash hands



Post event photos and experiences to social media

