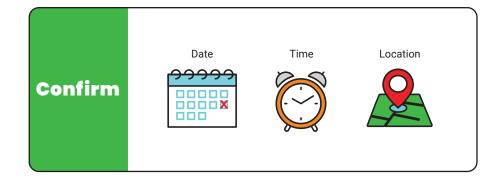
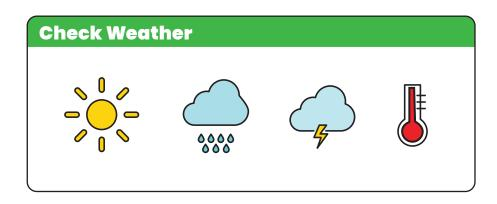
PLAN AHEAD







Report your cleanup results

Thank you for being a part of the solution to end littering in Tennessee!



How do I receive my patch?

Once you have completed a cleanup and submitted the cleanup report form, you will receive a confirmation email.

Patches can be picked up at the council office at 129 Boone Ridge Drive, Johnson City, TN 37615





Cleanup Orientation





PLAN AHEAD

AT THE EVENT



Sun Gear/Sunscreen

-

Emergency Medications

and First Aid Kit

 $\overline{}$

C

Water Bottle

四

0

What to Bring

Gloves

Emergency Contact

Numbers

When you get there:







Learn where to:

- Reach a team leader Pick up litter
- Not trespass
- Put collected items





· Toxins, poison, explosives, harmful or

- · Worried about safety



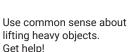


Done

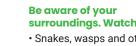
When You're

Weapons









surroundings. Watch for: · Snakes, wasps and other

- pests in debris piles
- rocks, thorns, brambles
- Broken glass
- Oncoming vehicles





Litter Pickup Safety

Please make sure you meet

Carefully handle sharp

chemical containers

objects, aerosol cans, and

minimum leadership requirements.

00000







corrosive materials

- Human or medical waste
- Drug or drug waste

or directly on roads

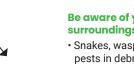
H++++

- Cannot identify



No earbuds or headphones





















• Poison ivy & oak, unstable





Bug Spray

 \bigotimes

Extra Clothing

Snack

and attend safety tailgate meeting



NO

PICKING UP LITTER

Do not pick up litter:





Notify your coordinator:



I PUT IN BAGS

- Paper
- Cardboard
- Plastic
- Styrofoam
- Wood
- Rubber
- Glass
- Metal
- Empty bottles, cans and cups (Do not remove lids or empty liquids)

DO NOT PUT IN BAGS

Items that are:

- Large
- Heavy
- Sharp
- Dead animals
- Drum-like containers

WHEN IN DOUBT, LEAVE IT OUT.





Sanitize or wash hands





Return cleanup supplies



Post event photos and experiences to social media